

Information in the right hands.

Investor Presentation

November 5, 2024

LEGAL



This presentation contains forward-looking information within the meaning of applicable Canadian securities legislation including, without limitation, statements related to the industries in which we operate, growth opportunities and our future financial position and results of operations. Forward-looking information involves known and unknown risks, uncertainties and other factors that may cause actual results or events to differ materially from those expressed or implied by such forward-looking information. Factors that could cause our actual results or events to differ materially from those expressed or implied by such forward-looking information include, without limitation, operational, economic, market, financial, competitive, regulatory, technological and other risks (including those arising from public health concerns) detailed from time to time in the filings made by the Company, including those detailed in our Annual Information Form for the year ended December 31, 2023, and the Financial Statements, copies of which are available on our website at www.isc.ca and in the Company's profile on SEDAR+ at www.sedarplus.ca. You should consider these factors carefully. We caution that the foregoing list is not exhaustive. Other events or circumstances could cause actual results to differ materially from those estimated or projected and expressed in, or implied by, this forward-looking information. See Section 7.2 "Business risks and risk management" of Management's Discussion & Analysis (the "MD&A").

The forward-looking information in this presentation is made as of the date hereof and, except as required under applicable securities legislation, ISC® assumes no obligation to update or revise such information to reflect new events or circumstances.

This presentation also includes certain measures, which have not been prepared in accordance with International Financial Reporting Standards ("IFRS"), such as adjusted net income, adjusted earnings per share ("adjusted EPS"), EBITDA, EBITDA margin, adjusted EBITDA, adjusted EBITDA margin, free cash flow, adjusted free cash flow, adjusted free cash flow per share ("adjusted FCFPS"). Rather, these measures are provided as additional information to complement those IFRS measures. Refer to section 8.8 "Non-IFRS financial measures" in the MD&A for discussion of why we use these measures and their most closely related IFRS measures within the Consolidated Financial Statements and Notes. Refer to section 2 "Consolidated Financial Analysis" of the MD&A for a reconciliation of EBITDA and adjusted EBITDA to net income and a reconciliation of adjusted net income to net income. Also refer to section 6.1 "Cash flow" of the MD&A for a reconciliation of adjusted free cash flow and free cash flow to net cash flow from operating activities. Adjusted earnings per share and adjusted free cash flow per share referenced in this presentation are calculated by dividing adjusted net income and adjusted free cash flow by the average number of shares outstanding, respectively. Additionally, the reconciliations of adjusted net income, EBITDA, adjusted EBITDA, free cash flow and adjusted free cash flow to their most closely related IFRS measures can also be found on pages 37 to 39 of this presentation.

All amounts are in Canadian dollars unless otherwise specified.



EXECUTIVE SUMMARY

COMPANY OVERVIEW



ISC by the Numbers



A leading provider of registry and information management technology and services for public data and records related to land, personal property, and corporations.



Registries are essential for legal transactions, property rights, and corporate governance.



We manage and provide access to registries ensuring security, legal compliance, and ease of access for users.



We operate through three lines of business (Registry Operations, Services and Technology Solutions).



Our customers include, Government Agencies, Private Businesses and Corporations, Legal Professionals, Financial Institutions and Individual's. ~550 Employees

8 Canadian Offices
1 International

2024 Revenue Guidance ~ \$240M to \$250M

2024 Q3 Revenue \$60.9M

2024 Q3 Adjusted EBITDA \$22.7M 37.3% margin

2024 Q3 Net Income **\$4.2M**

2024 Q3 Adjusted Net Income \$11.0M

2024 Quarterly Dividend \$0.23/share represents a Dividend Yield of 3.17%*

\$12.5M paid year to date in Dividends and over \$150M since IPO (2013) Cash on Hand \$12.0M

Total Debt

\$177.5M from \$250M facility

*As at November 5, 2024

KEY INVESTOR CONSIDERATIONS





Delivering very strong growth, predictable cash flow and revenue diversification across three segments Registry Operations

~\$1.3B CAD in cash flow over the next 30 years through Saskatchewan Registries **Services**

significant growth - \$12M to over \$100M in revenue since ESC acquisition in 2015 **Technology Solutions**

future growth and international expansion



Leading proprietary technologies offering market differentiation



Strong history of M&A - over \$200M invested into 8 transactions since 2015



Consistently rewarding shareholders – stable and predictable dividends (\$150M paid since IPO)



Strong balance sheet and free cash flow – supports meaningful organic and M&A growth strategy



2024 guidance for revenue (\$240M-\$250M) and adjusted EBITDA (\$83M-\$91M) Targeting to double annual revenue and adjusted EBITDA by 2028



World class management team and Board of Directors with over 200 years of combined experience in registries, information services, technology, finance and M&A



OPERATIONS

BUSINESS SEGMENTS



To support our core business strategy and capitalize on market trends, we operate three segments:



REGISTRY OPERATIONS



02

SERVICES



TECHNOLOGY SOLUTIONS





REGISTRY OPERATIONS

Delivery of registry information and regulatory services on behalf of governments and private sector organizations

Each registry serves a specific purpose and caters to different stakeholders.

The types of registries we work with fall into one of the following categories:



Land Registry

Management of records relate to land ownership, including title registrations, transfers, mortgages, and other land related transactions.



Corporate Registry

Maintain records of corporations, including information about incorporation, annual filings, legal status, directors, and shareholders.



Personal Property Registry

Track security interests in movable personal property (excluding land and buildings), such as vehicles, equipment, and other types of personal assets.







Other Registries

Both typical and non typical registries for both Government and Corporate clients.



REGISTRY OPERATIONS



Each of the registries we operate serves a critical function in the public and private sectors, ensuring the **integrity**, **accessibility**, and **security** of important data.

Our role in managing these registries ensures **accurate** and **up-to-date** records that are accessible to authorized parties in a **secure** and **efficient** manner.

Our functions are crucial for:



real estate transactions, property ownership verification, and legal dispute resolutions



lenders and borrowers to secure and verify claims on personal property



legal compliance, corporate governance, and public disclosure of corporate information



government planning, public health policies, and legal documentation



financial market operations, ensuring transparency and regulatory compliance in securities transactions

GROWTH SUPPORTED BY FREE CASH FLOW



In 2023, ISC Extended its Master Service Agreement (MSA) with Saskatchewan Registries until 2053



EXTENDS LONGSTANDING AND SUCCESSFUL PUBLIC PRIVATE PARTNERSHIP UNTIL 2053



UNLOCKS VALUE OF THE SASKATCHEWAN REGISTRIES, A HIGH-QUALITY INFRASTRUCTURE ASSET



PROVIDES ISC WITH STRONG, STABLE, LONG-TERM CASH FLOW



NEW REVENUE MEANINGFULLY ENHANCES ISC'S SCALE AND FINANCIAL PROFILE



ATTRACTIVE TRANSACTION ECONOMICS
CREATE SIGNIFICANT VALUE FOR ISC'S SHAREHOLDERS



ACTS AS A CATALYST - TO ACCELERATE ISC'S LONG-TERM GROWTH STRATEGY



SERVICES

ISC

Leverages our core competencies in **understanding registries** and how to **extract and package** critical data

Delivering solutions uniting public records data, customer authentication, corporate services, collateral management, asset recovery and accounts receivable management to support registration, due diligence and lending practices of customers across Canada



Regulatory Solutions

Due Diligence

identification, validation, name searches, real estate searches

Collateral Management

search and registrations,
Bank Act filing, notice of
security interest registrations,
land searches

Recovery Solutions

Asset Recovery

identification, retrieval and disposition of movable assets

Accounts Receivable Management

collection activities

Corporate Solutions

Incorporation Services

nationwide business name registration and renewals, security filings and registrations

Corporate Supplies

minute books, seals and stamps, corporate legal packages

isc.ca TSX:ISV

11

TECHNOLOGY SOLUTIONS



Utilizing leading and proprietary (RegSys) suite of technologies, we develop, deliver and enhance operations and services for Government and Private registries globally resulting in:

Market Expansion

Capture growing demand for digital transformation in public sector registry services



Increases Revenue Potential

Create new revenue streams through licensing, subscription, support and maintenance contracts



Strategic Positioning

Positions ISC as a leader in tech solutions for registry services



Operational Efficiency

Leads to cost savings and improved margins due to automation and process optimization



Leading technologies that delivers operational excellence, market differentiation, and customer satisfaction

SEGMENT STRATEGY AND REVENUE COMPOSITION

Registry Operations

Consistent growth with a strong and predictable foundation

- Underpinned by long term contracts provides a stable, diversified and long-term source of cash flow
- Meets the growing need for data management integrity

Services

Strong growth business that leverages our core competency

- Complements existing segments and provides user fees revenue streams
- Allows us to capitalize on the growing trend to outsource business processes
- Meets an industry need for streamlined and secure access to highly-regulated information

Technology Solutions

Establishes significant scaling opportunities

- Layers technologies and long-term innovation into our portfolio
- Allows us to quickly adapt and move into new markets and different registry verticals
- Creates recurring revenues
- software licenses
- monthly hosting
- support and maintenance / warranty services

SAMPLING OF OUR CLIENTS





REGISTRY OPERATIONS



SERVICES



TECHNOLOGY SOLUTIONS



Government of Saskatchewan



Government of Ontario



Government of Canada







Irish Aviation Authority

Agreement to implement and support its new Safety Regulation System



Nova Scotia Registry of Joint Stock Companies

Agreement to replace technology supporting the registry



States of Guernsey

Contract to build and deploy RegSys for the Register of Charities and Non-Profit Organizations



Republic of Cyprus

Contract to build and deploy RegSys to the Department of Registrar of Companies and Intellectual Property in Cyprus (in partnership)

^{*} The Legal 500 Canada Report.



OUR INDUSTRY

MARKET TRENDS



We operate in a highly-specialized and complex landscape and our business is well-positioned to capitalize on current market trends:

Outsourcing business processes & services

Governments, legal firms and financial institutions are looking to find cost savings and focus on their core business without compromising service quality.



Emphasis on reliability & security of information

We have the know-how, processes, technology and proven experience to manage data authentication and security.



Increased regulatory & compliance requirements

Improved workflows and automated processes are helping to meet requirements and reduce potential business risk for clients.



Emerging global registry market

We continue to believe the global registry market is an emerging sector.



COMPETITIVE LANDSCAPE



REGISTRY OPERATIONS

SERVICES

TECHNOLOGY SOLUTIONS

- Infrastructure funds
- Private equity firms
- Information services companies
- Registry software providers

- Vary by market and geography
- Primarily intermediaries and suppliers to lenders and legal professionals

- Registry software providers
- Technology services organizations
- Large multinationals
- Local niche players



















Long Term Contracts - Strong Customer Stickiness - Exceptional Customer Service provides ISC with advantages and a competitive moat



FINANCIAL INFORMATION



2024

FY Revenue

\$240M-\$250M

FY Adjusted EBITDA

\$83M-\$91M

Note: For further information, please see the "Outlook" section of our MD&A for the year ended December 31, 2023.

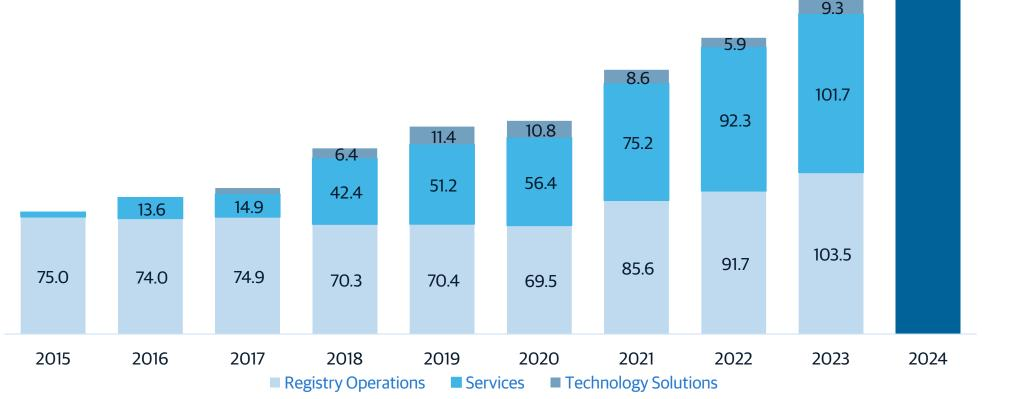
REVENUE GROWTH



2024 Annual Guidance

Full-Year Revenue expected between \$240M - \$250M

- Registry Operations provides for steady and predictable cashflow
- Services grown from \$12M \$100M since 2015
- Technology Solutions allows for significant growth opportunities and market expansion



Represents consolidated revenue for the years ended December 31 in CAD millions.

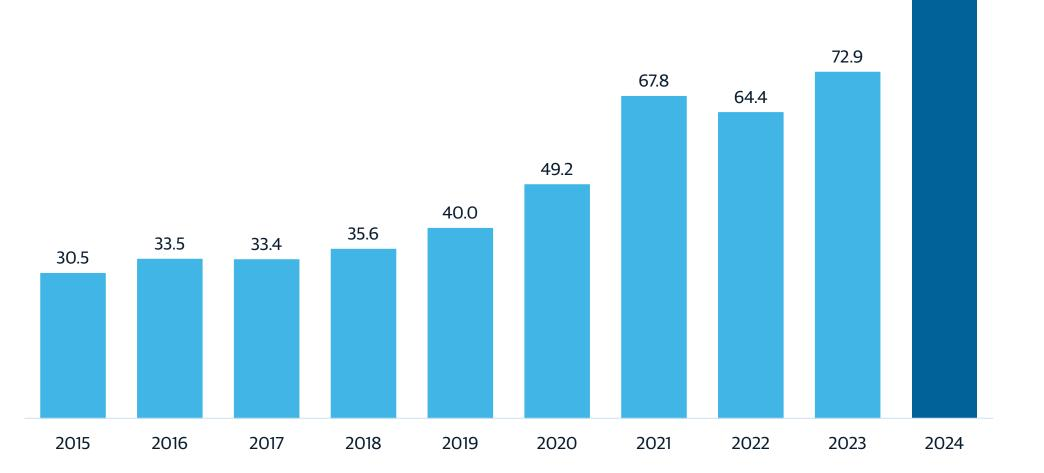


2024 Annual Guidance
Full-Year adjusted EBITDA

expected between \$83M - \$91M

ADJUSTED EBITDA EXPANSION

 Stable adjusted EBITDA growth driven by revenue growth and operational execution

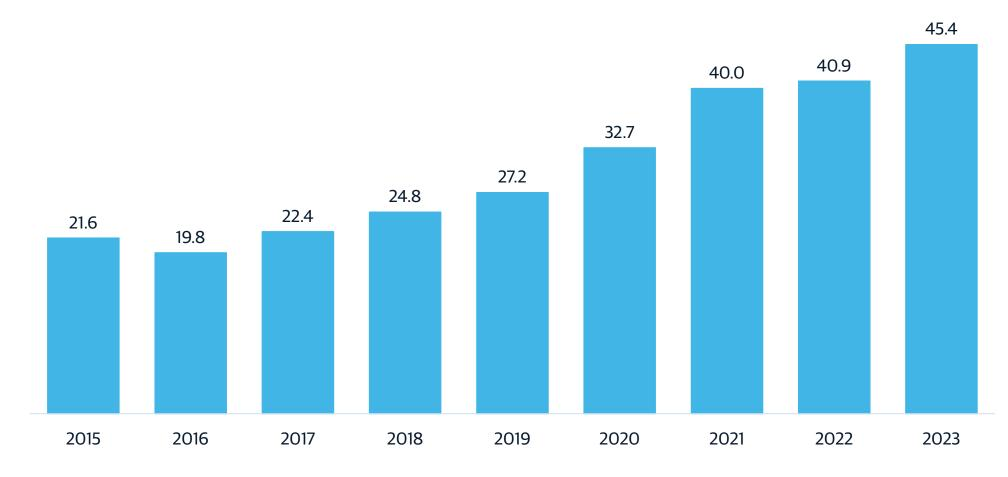


Represents consolidated adjusted EBITDA for the years ended December 31 in CAD millions.





 Strong free cash flow generations to support growth and dividends



Represents consolidated free cash flow for the years ended December 31 in CAD millions.



THIRD QUARTER FINANCIAL RESULTS AND HIGHLIGHTS

For three months ended September 30, 2024

Revenue	\$60.9M
Adjusted EBITDA	\$22.7M
Net Income	\$4.2M
Adjusted Net Income	\$11.0M
EPS (diluted)	\$0.23

Ticker Symbol	TSX:ISV
Market Capitalization	\$519.1M*
Dividend Per Share	\$0.23
Dividend Yield	3.17%*
Cash on Hand	\$12.0M

For the year ended December 31, 2023

Revenue	\$214.5M
Adjusted EBITDA	\$72.9M
Net Income	\$25.0M
Adjusted Net Income	\$34.2M
EPS (diluted)	\$1.39



\$240M Shelf Prospectus in place

\$250M Credit facility available through RBC, CIBC, BMO to help fund growth

\$177.5M currently drawn as debt

*As at November 5, 2024



OUR GROWTH STRATEGY



GOAL TO DOUBLE ANNUAL REVENUE AND ADJ. EBITDA BY 2028

Having doubled the size of ISC on a revenue and adjusted EBITDA basis over the last 10 years, our goal is to again double the size of the Company, on a similar metrics basis and based on 2023 results, but in half the time (5 years), through a combination of organic growth and M&A.

M&A

- ISC is committed to its accretive M&A growth strategy
- ISC will pursue opportunities to expand its reach and capabilities in its existing lines of business, and seek to further diversify its revenue streams



Registry Technology

- ISC will embark on developing the next generation of its RegSys proprietary registry technology
- This benefits the people of Saskatchewan but will also support ISC's pursuit of new registry opportunities globally



Organic Growth

 ISC will continue to pursue growth opportunities in its Services and Technology Solutions segments by deepening relationships with existing customers, establishing partnerships, and adding new products and services



Capital Allocation

- ISC has a history of disciplined capital allocation
- Strong future focus on deleveraging, maintaining and growing its dividend, and investing in growth





STRONG TRACK RECORD OF ACQUISITIONS

Over \$200M invested to date into multiple transactions

We continue to extract value from our recent acquisitions, setting the stage for stable, reliable growth.

eSc	Establishment of Service Portfolio in Ontario and Quebec
AVS SystemsINC.	Provides automation software technology services to serve lending, leasing and credit issuing businesses and institutions in Canada
Paragon	Leading recovery solutions provider of a national, turnkey technology platform for clients to efficiently manage their recovery portfolios.
ERS	Leading registry technology solutions provider based in Dublin, Ireland, enhances core registry offering
Securefact®	Leading provider of Know-Your-Customer (KYC) services, a direct result of our customers' requests to enhance this offering
Reamined Systems Inc	A recognized leader in providing property tax management infrastructure and services in Ontario
Regulis	Registrar that manages and operates the International Registry of Interests in Rolling Stock

ACQUISITION STRATEGY



Preference for large (\$50M+)
opportunities that are material to ISC
or smaller opportunities (<\$50M)
that meet key criteria



Accelerate the increase in scope and scale of the business



Expand technology and services portfolio and capabilities with acquisitions of complementary businesses



Augment revenue, especially recurring revenue

Target Criteria

Strong alignment with ISC offerings

- Registries or services/technologies for registries
- Privatized government services that have a tech and operations component
- Services for financial institutions and law firms
- Mostly recurring revenues with long-term contracts
- History of >20% organic revenue growth rate
- EBITDA positive, accretive or in line with ISC EBITDA margins
- Cross-sell opportunities to ISC customer base
- Opex savings



LEADERSHIP SUMMARY

LEADERSHIP

ISC has assembled a world class management team and Board of Directors in a multitude of areas of expertise, including but not limited to: registries, information services, technology, finance and M&A. The combined team has been responsible for the development and execution of ISC's growth strategy over the past 10 years, having grown revenue from just under \$80 million in 2013 to over \$200 million in 2023 including the deployment of over \$300 million in capital in acquisitions and regular dividend payments. The focus remains on the growth of the Company while delivering shareholder value.



Valuable Experience with the Following Organizations









Crop Science







EXECUTIVE TEAM





Shawn B. Peters
President and Chief
Executive Officer



Robert (Bob) Antochow
Chief Financial Officer



Todd Antill Vice-President, Registry Operations



Susan Bowman Head of ERS



Loren Cisyk

Executive Vice-President,
Technology Solutions



Jeffrey Fallowfield
President, ESC Corporate
Services



Laurel Garven
Vice-President, Business
Strategy



Kathy E. Hillman-Weir, K.C.

Executive Vice-President,
Chief Corporate Officer,
General Counsel and
Corporate Secretary



Catherine McLean
Vice-President,
People and Culture

BOARD OF DIRECTORS





Joel Teal Board Chair



Governance & Nominating
Committee Member



Roger Brandvold
Compensation Committee
Member



Doug Emsley
Board Vice-Chair &
Compensation
Committee Chair



Anthony Guglielmin
Audit Committee
Member



Iraj Pourian
Governance & Nominating
Committee Member



Laurie Powers

Audit Committee Chair



Jim Roche
Audit Committee
Member



Heather Ross
Compensation
Committee Member



Dion Tchorzewski
Governance & Nominating
Committee Chair

IN SUMMARY - DELIVERING VALUE & SIGNIFICANT GROWTH



Pre-eminent leader in registry and information management

History of operational excellence since our IPO in 2013

Industry leading technologies

Meeting the growing demand for digital transformation for registry operators globally

Disciplined capital allocation

Investing in growth, reducing debt, while ensuring a stable dividend program (\$150M paid since IPO)

Highly predictable revenue model with stable cash flow generation

Expected to generate over \$1.3B CAD of cash flow Until 2053 from Saskatchewan MSA alone

Proven track record of delivering organic & M&A growth

From \$12M to \$100M in Services revenue growth since 2015
Targeting to double annual revenue by 2028

Strong balance sheet

Capital available to take advantage of future growth opportunities (8 acquisitions since IPO)

CONTACT







Jonathan Hackshaw

Senior Director, Investor Relations & Capital Markets



investor.relations@isc.ca



Toll Free: 1-855-341-8363 in North America

or 1-306-798-1137



APPENDIX

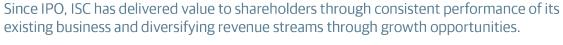
COMPANY TIMELINE*

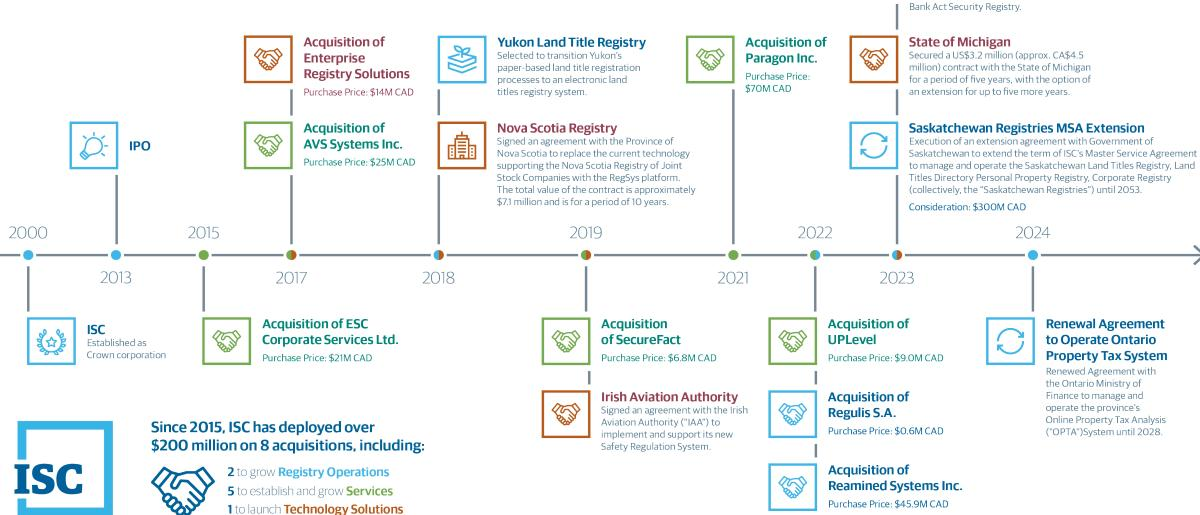


Bank of Canada

Selected by the Bank of Canada under a

five-year contract as the operator and technology solutions provider for the





^{*}Purchase prices are approximate and do not account for adjustments or contingent payment consideration





Acumen Capital Partners	Trevor Reynolds
CIBC	Scott Fletcher
Cormark Securities	Jesse Pytlak
Edison Investment Research Limited	Andy Murphy & Harry Kilby
Raymond James	Stephen Boland
RBC Capital Markets	Paul Treiber

APPENDIX



Included below is a reconciliation of Non-IFRS financial measures used in this presentation for the quarter ended September 30, 2024. Further information and details can be found in the MD&A for the period ended September 30, 2024 in Sections 8.8 "Non-IFRS financial measures", Section 2 "Consolidated Financial Analysis" and section 6.1 "Cash Flow". No reconciliation is provided for guidance.

Reconciliation of Adjusted Net Income to Net Income

Three Months Ended September 30,

	Pre	-tax	Ta	ax ¹	After	r-tax
(thousands of CAD)	2024	2023	2024	2023	2024	2023
Adjusted net income	\$ 15,222	\$ 11,754	\$ (4,187)	\$ (3,397)	\$ 11,035	\$ 8,357
Add (subtract):						
Share-based compensation expense	(3,192)	(1,513)	862	409	(2,330)	(1,104)
Acquisition, integration and other costs	(1,472)	(796)	397	215	(1,075)	(581)
Effective interest component of interest expense	(66)	(64)	18	17	(48)	(47)
Interest on vendor concession liability	(2,315)	(1,733)	625	468	(1,690)	(1,265)
Amortization of right to manage and operate the Saskatchewan Registries	(2,314)	(1,543)	625	417	(1,689)	(1,126)
Net income	\$ 5,863	\$ 6,105	\$ (1,660)	\$ (1,871)	\$ 4,203	\$ 4,234

¹ Calculated at ISC's statutory tax rate of 27.0 per cent.





Included below is a reconciliation of Non-IFRS financial measures used in this presentation for the quarter ended September 30, 2024. Further information and details can be found in the MD&A for the period ended September 30, 2024 in Sections 8.8 "Non-IFRS financial measures", Section 2 "Consolidated Financial Analysis" and section 6.1 "Cash Flow". No reconciliation is provided for guidance.

Reconciliation of Adjusted EBITDA to EBITDA to Net Income

	Three Months Ended September 30,			
(thousands of CAD)	2024			2023
Adjusted EBITDA	\$	22,706	\$	19,209
Add (subtract):				
Share-based compensation expense		(3,192)		(1,513)
Acquisition, integration and other costs		(1,472)		(796)
EBITDA ¹	\$	18,042	\$	16,900
Add (subtract):				
Depreciation and amortization		(6,817)		(5,624)
Net finance expense		(5,362)		(5,171)
Income tax expense		(1,660)		(1,871)
Net income	\$	4,203	\$	4,234
EBITDA margin (% of revenue) ¹		29.6%		30.9%
Adjusted EBITDA margin (% of revenue)		37.3 %		35.2%

¹ EBITDA and EBITDA margin are not recognized as measures under IFRS and do not have a standardized meaning prescribed by IFRS and therefore, they may not be comparable to similar measures reported by other companies; refer to Section 8.8 "Non-IFRS financial measures" for a discussion on why we use these measures, the calculation of them and their most directly comparable IFRS financial measure.





Included below is a reconciliation of Non-IFRS financial measures used in this presentation for the quarter ended September 30, 2024. Further information and details can be found in the MD&A for the period ended September 30, 2024 in Sections 8.8 "Non-IFRS financial measures", Section 2 "Consolidated Financial Analysis" and section 6.1 "Cash Flow". No reconciliation is provided for guidance.

Reconciliation of Adjusted Free Cash Flow to Free Cash Flow to Net Cash Flow Provided by Operating Activities

		Three Months Ended September 30,		
(thousands of CAD)		2024	2023	
Adjusted free cash flow	\$	15,941	\$ 14,444	
Add (subtract):				
Share-based compensation expense		(3,192)	(1,513)	
Acquisition, integration and other costs		(1,472)	(796)	
Registry enhancement capital expenditures		(1,241)	(157)	
Free cash flow,1	\$	10,036	\$ 11,978	
Add (subtract):				
Cash additions to property, plant and equipment		119	71	
Cash additions to intangible assets		1,786	382	
Interest received		(229)	(347)	
Interest paid		3,123	2,498	
Interest paid on lease obligations		117	88	
Principal repayment on lease obligations		706	579	
Net change in non-cash working capital ²		(1,447)	(676)	
Net cash flow provided by operating activities	\$	14,211	\$ 14,573	

¹ Free cash flow is not recognized as a measure under IFRS and does not have a standardized meaning prescribed by IFRS and therefore, may not be comparable to similar measures reported by other companies; refer to Section 8.8 "Non-IFRS financial measures" for a discussion on why we use these measures, the calculation of them and their most directly comparable IFRS financial measure.

² Refer to Note 17 to the Financial Statements for reconciliation.